Gypsum Lights Collection





Trimless Recessed Downlight

PART

1

Gypsum Lights Collection LUNAGP.IR

TRIMLESS GYPSUM DOWNLIGHT MODEL: MAGI



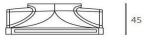




Technical Data Sheet

Trimless Recessed Downlight, model Magi Requires GU10 lamp, AC220-240V, max. 35W (not included) Perfect for LED lamps GU10 Dimensions: 120mm×120mm×45mm Height including the electrical part: 110mm Cutout hole: 123mm×123mm Thickness of plasterboards: adjustable metal brackets to different thicknesses Material: gypsum, metal Finish: manual polished silky surface Colour: white, can be painted with mural paints IP Rating: IP20 Weight: 0.4kg User-friendly, simple maintenance, easy to change bulbs Safe packing GU10 lamp holder included in packing







120





TRIMLESS GYPSUM DOWNLIGHT MODEL: MAGI ADJUSTABLE



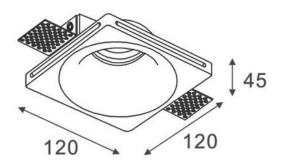




Technical Data Sheet

Trimless Recessed Downlight, model Magi adjustable Requires GU10 lamp, AC220-240V, max. 35W (not included) Perfect for LED lamps GU10 Dimensions: 120mm×120mm×45mm Height including the electrical part: 110mm Cutout hole: 123mm×123mm Thickness of plasterboards: adjustable metal brackets to different thicknesses Material: gypsum, metal Finish: manual polished silky surface Colour: white, can be painted with mural paints **IP Rating: IP20** Weight: 0.4kg User-friendly, simple maintenance, easy to change bulbs Safe packing GU10 lamp holder included in packing







TRIMLESS GYPSUM DOWNLIGHT MODEL: ROUNDA



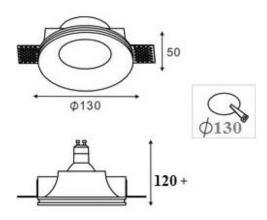




Technical Data Sheet

Trimless Recessed Downlight, model Magi Round Requires GU10 lamp, AC220-240V, max. 35W (not included) Perfect for LED lamps GU10 Dimensions: 130mm×50mm Height including the electrical part: 120mm Cutout hole: Ø 132mm Thickness of plasterboards: adjustable metal brackets to different thicknesses Material: gypsum, metal Finish: manual polished silky surface Colour: white, can be painted with mural paints **IP Rating: IP20** Weight: 0.4kg User-friendly, simple maintenance, easy to change bulbs Safe packing GU10 lamp holder included in packing







TRIMLESS GYPSUM DOWNLIGHT MODEL: FURY








Technical Data Sheet


Trimless Recessed Downlight, model Fury Requires GU10 lamp, AC220-240V, max. 35W (not included) Perfect for LED lamps GU10 Dimensions: 125mm×125mm×65mm Height including the electrical part: 130mm Cutout hole: 128mm×128mm Thickness of plasterboards: adjustable metal brackets to different thicknesses Material: gypsum, metal Finish: manual polished silky surface Colour: white, can be painted with mural paints IP Rating: IP20 Weight: 0.6kg User-friendly, simple maintenance, easy to change bulbs Safe packing GU10 lamp holder included in packing





TRIMLESS GYPSUM WALLWASH MODEL: SIDE



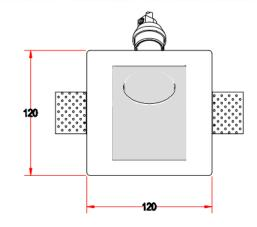




Technical Data Sheet

Trimless Recessed Wallwash, model Side Requires GU10 lamp, AC220-240V, max. 35W (not included) Perfect for LED lamps GU10 Dimensions: 120mm×120mm×60mm Height including the electrical part: 130mm Cutout hole: 123mm×123mm Thickness of plasterboards: adjustable metal brackets to different thicknesses Material: gypsum, metal Finish: manual polished silky surface Colour: white, can be painted with mural paints IP Rating: IP20 Weight: 0.5kg User-friendly, simple maintenance, easy to change bulbs Safe packing GU10 lamp holder included in packing








TRIMLESS GYPSUM DOWNLIGHT MODEL: OGER



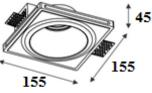


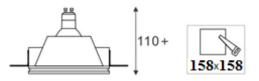


Technical Data Sheet

Trimless Recessed Downlight, model Oger Requires GU10 lamp, AC220-240V, max. 35W (not included) Perfect for LED lamps GU10 Dimensions: 155mm×155mm×45mm Height including the electrical part: 110mm Cutout hole: 158mm×158mm Thickness of plasterboards: adjustable metal brackets to different thicknesses Material: gypsum, metal Finish: manual polished silky surface Colour: white, can be painted with mural paints **IP Rating: IP20** Weight: 0.6kg User-friendly, simple maintenance, easy to change bulbs Safe packing GU10 lamp holder included in packing








ADJUSTABLE MODEL Oger



TRIMLESS GYPSUM DOWNLIGHT MODEL: DARKA



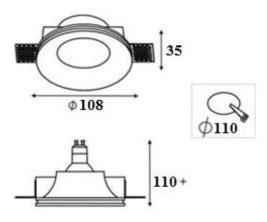




Technical Data Sheet

Trimless Recessed Downlight, model Darka Requires GU10 lamp, AC220-240V, max. 35W (not included) Perfect for LED lamps GU10 Dimensions: 108mm×35mm Height including the electrical part: 110mm Cutout hole: Ø 111mm Thickness of plasterboards: adjustable metal brackets to different thicknesses Material: gypsum, metal Finish: manual polished silky surface Colour: white, can be painted with mural paints IP Rating: IP20 Weight: 0.3kg User-friendly, simple maintenance, easy to change bulbs Safe packing GU10 lamp holder included in packing








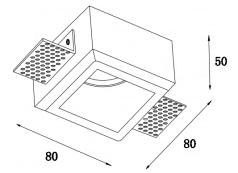
TRIMLESS GYPSUM DOWNLIGHT MODEL: DEEPA

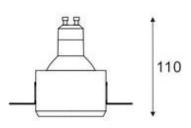












Technical Data Sheet

Trimless Recessed Downlight, model Deepa Requires GU10 lamp, AC220-240V, max. 35W (not included) Perfect for LED lamps GU10 Dimensions: 80mm×80mm×50mm Height including the electrical part: 110mm Cutout hole: 82mm×82mm Thickness of plasterboards: adjustable metal brackets to different thicknesses Material: gypsum, metal Finish: manual polished silky surface Colour: white, can be painted with mural paints **IP Rating: IP20** Weight: 0.3kg User-friendly, simple maintenance, easy to change bulbs Safe packing GU10 lamp holder included in packing





TRIMLESS GYPSUM DOWNLIGHT MODEL: TINY

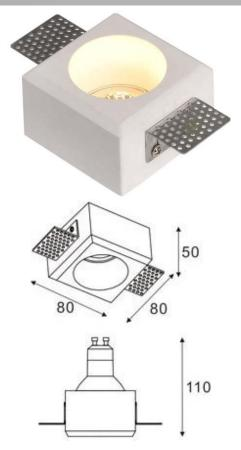






Technical Data Sheet

Trimless Recessed Downlight, model Tiny Requires GU10 lamp, AC220-240V, max. 35W (not included) Perfect for LED lamps GU10 Dimensions: 80mm×80mm×50mm Height including the electrical part: 110mm Cutout hole: 82mm×82mm Thickness of plasterboards: adjustable metal brackets to different thicknesses Material: gypsum, metal Finish: manual polished silky surface Colour: white, can be painted with mural paints IP Rating: IP20 Weight: 0.3kg User-friendly, simple maintenance, easy to change bulbs Safe packing GU10 lamp holder included in packing











TRIMLESS GYPSUM DOWNLIGHT MODEL: TINA

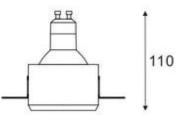






Technical Data Sheet

Trimless Recessed Downlight, model Tina Requires GU10 lamp, AC220-240V, max. 35W (not included) Perfect for LED lamps GU10 Dimensions: 80mm×80mm×50mm Height including the electrical part: 110mm Cutout hole: Ø 80mm Thickness of plasterboards: adjustable metal brackets to different thicknesses Material: gypsum, metal Finish: manual polished silky surface Colour: white, can be painted with mural paints **IP Rating: IP20** Weight: 0.2kg User-friendly, simple maintenance, easy to change bulbs Safe packing GU10 lamp holder included in packing














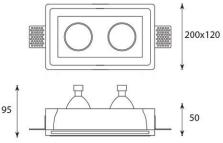
TRIMLESS GYPSUM DOWNLIGHT MODEL: FURY DOUBLE











Technical Data Sheet

Trimless Recessed Downlight, model Fury Double Requires 2xGU10 lamp, AC220-240V, max. 35W (not included) Perfect for 2xLED lamps GU10 Dimensions: 200mm×120mm×50mm Height including the electrical part: 100mm Cutout hole: 205mm×125mm Thickness of plasterboards: adjustable metal brackets to different thicknesses Material: gypsum, metal Finish: manual polished silky surface Colour: white, can be painted with mural paints IP Rating: IP20 Weight: 0.9kg User-friendly, simple maintenance, easy to change bulbs Safe packing 2xGU10 lamp holder included in packing



TRIMLESS GYPSUM DOWNLIGHT MODEL: FURY TRIPLE








Technical Data Sheet

Trimless Recessed Downlight, model Fury Triple Requires 3xGU10 lamp, AC220-240V, max. 35W (not included) Perfect for 3xLED lamps GU10 Dimensions: 275mm×120mm×50mm Height including the electrical part: 100mm Cutout hole: 80mm×125mm Thickness of plasterboards: adjustable metal brackets to different thicknesses Material: gypsum, metal Finish: manual polished silky surface Colour: white, can be painted with mural paints IP Rating: IP20 Weight: 0.9kg User-friendly, simple maintenance, easy to change bulbs Safe packing 3xGU10 lamp holder included in packing

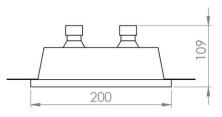


TRIMLESS GYPSUM DOWNLIGHT MODEL: FURY QUADRA









Technical Data Sheet

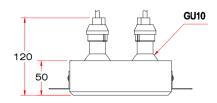
Trimless Recessed Downlight, model Fury Quadra Requires 4xGU10 lamp, AC220-240V, max. 35W (not included) Perfect for 4xLED lamps GU10 Dimensions: 200mm×190mm×50mm Height including the electrical part: 100mm Cutout hole: 205mm×195mm Thickness of plasterboards: adjustable metal brackets to different thicknesses Material: gypsum, metal Finish: manual polished silky surface Colour: white, can be painted with mural paints **IP Rating: IP20** Weight: 1.1kg User-friendly, simple maintenance, easy to change bulbs Safe packing 4xGU10 lamp holder included in packing

TRIMLESS GYPSUM DOWNLIGHT MODEL: TINY DOUBLE



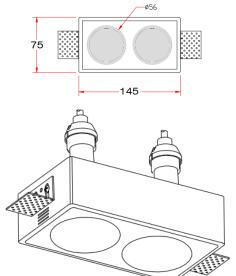








Trimless Recessed Downlight, model Tiny Double Requires 2xGU10 lamp, AC220-240V, max. 35W (not included) Perfect for 2xLED lamps GU10 Dimensions: 145mm×75mm×50mm Height including the electrical part: 112mm Cutout hole: 150mm×80mm Thickness of plasterboards: adjustable metal brackets to different thicknesses Material: gypsum, metal Finish: manual polished silky surface Colour: white, can be painted with mural paints **IP Rating: IP20** Weight: 0.6kg User-friendly, simple maintenance, easy to change bulbs Safe packing 2xGU10 lamp holder included in packing



TRIMLESS GYPSUM DOWNLIGHT MODEL: DEEPA DOUBLE

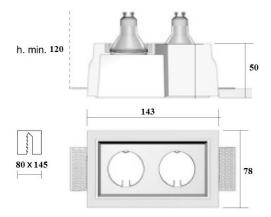






Technical Data Sheet

Trimless Recessed Downlight, model Deepa Double Requires 2xGU10 lamp, AC220-240V, max. 35W (not included) Perfect for 2xLED lamps GU10 Dimensions: 143mm×78mm×50mm Height including the electrical part: 112mm Cutout hole: 145mm×80mm Thickness of plasterboards: adjustable metal brackets to different thicknesses Material: gypsum, metal Finish: manual polished silky surface Colour: white, can be painted with mural paints IP Rating: IP20 Weight: 0.45kg User-friendly, simple maintenance, easy to change bulbs Safe packing 2xGU10 lamp holder included in packing



TRIMLESS GYPSUM DOWNLIGHT MODEL: WAVE








Technical Data Sheet


Trimless Recessed Downlight, model wave Requires AR111 lamp, AC220-240V, max. 55W Dimensions: 600mm×600mm×170mm Height including the electrical part: 250mm Cutout hole: 600mm×600mm Material: gypsum, metal Finish: manual polished silky surface Colour: white, can be painted with mural paints IP Rating: IP20 Weight: 6kg User-friendly, simple maintenance, easy to change bulbs Safe packing



<u>_</u>\$17 600×600



595x 595



TRIMLESS GYPSUM DOWNLIGHT MODEL: MIRANA

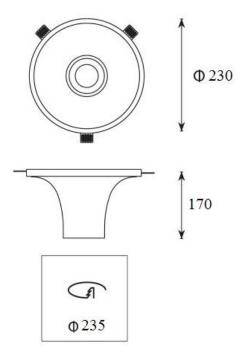






Technical Data Sheet

Trimless Recessed Downlight, model Mirana Requires GU10 lamp, AC220-240V, max. 35W (not included) Perfect for LED lamps GU10 Dimensions: 230mm×170mm Height including the electrical part: 170mm Cutout hole: Ø 235mm Thickness of plasterboards: adjustable metal brackets to different thicknesses Material: gypsum, metal Finish: manual polished silky surface Colour: white, can be painted with mural paints IP Rating: IP20 Weight: 1.6kg User-friendly, simple maintenance, easy to change bulbs Safe packing GU10 lamp holder included in packing







Surface Downlight

PART

2

GYPSUM LIGHTS COLLECTION LUNAGP.IR

SURFACE GYPSUM DOWNLIGHT MODEL: TUBE



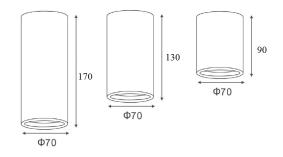


Technical Data Sheet

Surface Downlight, model Tube Requires GU10 lamp, AC220-240V, max. 35W (not included) Perfect for LED lamps GU10 Dimensions: 130mm×70mm Material: gypsum, metal Finish: manual polished silky surface Colour: white, can be painted with mural paints IP Rating: IP20 Weight: 0.5kg User-friendly, simple maintenance, easy to change bulbs Safe packing GU10 lamp holder included in packing















SURFACE GYPSUM DOWNLIGHT MODEL: CUBE

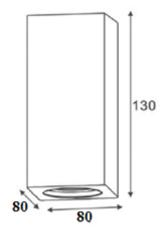






Technical Data Sheet

Surface Downlight, model Cube Requires GU10 lamp, AC220-240V, max. 35W (not included) Perfect for LED lamps GU10 Dimensions: 130mm×80mm Material: gypsum, metal Finish: manual polished silky surface Colour: white, can be painted with mural paints IP Rating: IP20 Weight: 0.9kg User-friendly, simple maintenance, easy to change bulbs Safe packing GU10 lamp holder included in packing



Trimless Gypsum Linear light

PART

3

GYPSUM COLLECTION LUNAGP.IR

TRIMLESS GYPSUM LINEAR LIGHT MODEL: FRIMA

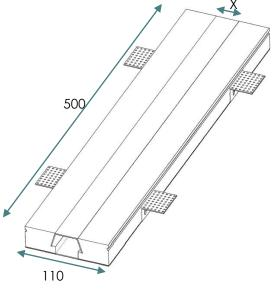
LUNA GROUP



Technical Data Sheet

Ceiling-recessed lighting in paintable gypsum plaster. Direct installation on false ceiling structure. Designed for either individual installations and creation of multiple lines of cut light in ceilings or walls. The LED strip is easily fitted after installation. The silicone cover is included. Dimensions: 500mm×110mm×35mm (various light width) Cutout hole: 113mm×503mm Thickness of plasterboards: adjustable metal brackets to different thicknesses Material: gypsum, metal Finish: manual polished silky surface Colour: white, can be painted with mural paints IP Rating: IP20 Weight: 1.5kg User-friendly, simple maintenance, easy to change LED Safe packing

Developed to host LED strips of different models





Contact Info

09129264968 - 09127305380

luna.indesign@gmail.com

www.lunagp.ir